www.acteongroup.com

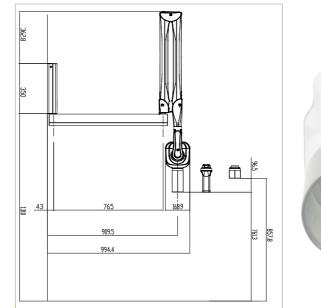


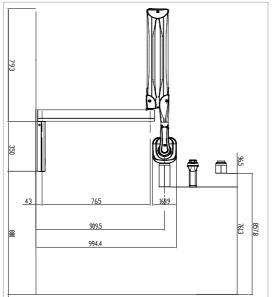
DE GÖTZEN | A company of ACTEON® Group Via Roma, 45 | 21057 - Olgiate Olona (VA) | ITALY Phone +39 0331 376760 | Fax +39 0331 376763 Email: info@acteongroup.com | www.acteongroup.com



RCS Paris B 337 934 483 - 012573-00b

Digital medical imaging has significantly contributed to the improvement of diagnoses and the widespread use of less invasive procedures. Over the past 15 years, ACTEON® has committed to channeling its efforts into contributing to improve the accuracy of surgical procedures, and to reduce the radiation doses emitted. Through the development of ever more sophisticated yet intuitive 2.0 software packages, our R&D teams are able to innovate on a daily basis. In our permanent pursuit of excellence, we are proud today to present our latest innovations in this brochure.







applicable regulations and standards (EC Directive 93/42/EEC and sub-segment amendment). IEC 60601-2-65 imposes for each X-ray generator furnished with a digital sensor to use a square cone. X-Mind® is registered trademarks of DE GÖTZEN.

The medical devices X-Mind AC/DC is of class IIb and manufactured by DE GOTZEN (Italy), a company of ACTEON Group, notified body IMQ - CE 0051. These medical devices are not refunded by health insurance organizations. Read carefully the instructions on the labelling before use. Manufactured in compliance with currently

TECHNICAL SPECIFICATIONS

	X MIND AC	X MİND DC	
Classification	Electromedical equipment, Class 1 type B		
Supply voltage	115/220/230 V - monophase 50/60Hz	115/230 V - 50/60Hz	
Power absorption at 230 V	0.8 kVA	1.4 kVA	
X-ray tube voltage	70 kV	60-70 kV	
Anode current	8 mA	4-8mA	
Focal spot	0.7 mm		
Total filtration	Equivalent to 2 mm Al at 70 kV		
Leakage radiation	< 0.25 mGy/h		
Technology	AC	DC	
Timer	from 0.08 to 3.2 seconds	from 0.02 to 3.2 seconds	
Weight of the head	9 kg	5.5 kg	
Total weight	28 kg	25 kg	

Cones

 Circular Long cone ø 60 mm	2")
● Circular short cone ø 60 mm20 cm (8	3")
● Rectangular Long cone 45 x 36 mm	<u>2</u> ")

Arms

 Wall mounting arms 	
 Ceiling arm 	Faro Ø 35 mm – length 170 cm or 130 cm
 Unit arm 	Ref. Faro Ø 60 mm or Ø 50 mm
Mobile	Height 110 cm, length 80cm, width 70 cm

Accessories

- Second control button with remote exposure switch
- RX indicator light for external use
- Adaptable mounting wall plate





PRECISE & EFFICIENT IMAGING

RELIABLE, CONSISTENT QUALITY, AND LONG LASTING HIGH PERFORMANCE

With the X-Mind[®] DC intraoral X-ray system, safe exposure levels and high quality images are guaranteed! Operating at high frequency, it facilitates the emission of very high quality radiation whenever it is used. This is made by the "double chamber" where the tube and the electronic components are separated. The control software automatically compensates for variations in main voltages and the radiation emitted is always of the highest quality to provide pictures with reproducible parameters. NATURALLY PROTECTIVE

CLINICAL CASE WITH DIGITAL SENSORS*

1. INITIAL SITUATION

Secondary caries on 46

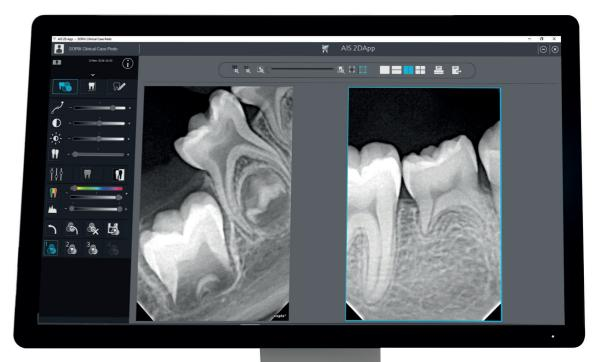


2. ROOT CANAL TREATMENT File inside the tooth

Filling with gutta-percha







* Images from SOPIX Series sensors - ACTEON

CONTROLLED DOSAGE FOR MAXIMUM PROTECTION!

The exposure time control pre-set by the microprocessor ensures a controlled dose for a better protection of you and your collaborators. Exposure times are reduced with the use of digital intraoral X-ray systems.

FLEXIBLE & SECURE EQUIPMENT

USER FRIENDLY

WORK MORE EFFICIENTLY WITH THE EASY TO USE INTRAORAL X-RAY SYSTEM

Improve your workflow with clearly organized dedicated pre-programming keys. With the push of a button, you control:

- The parameters: 60 or 70 kV and 4 or 8 mA
- The types of sensors: traditional film or digital
- The patient morphology
- The exposure time according to the type of tooth

The exposure times can be **customized and** programmed to adapt to your clinical needs.

2 HEADS, 1 TIMER!

With 1 timer, you can control two AC or DC X-Mind model with their specific commands options.

(Technology patented by ACTEON.)



EASILY

THE HIGHEST STANDARD OF HYGIENE

X-Mind intraoral X-ray systems are **easy to keep clean** and can be desinfected in compliance with the strictest demands of asepsis in dental practice



The X-Mind range is extremely easy to handle, providing exceptional flexibility of use and accurate positioning. Smooth movements streamline your workflow!

ADAPTABLE CONFIGURATIONS FOR EVE RY REQUIREMENT

FLEXIBLE INSTALLATION ALTERNATIVES FOR YOUR PRACTICE

The X-Mind[®] generators can accomodate any operatory configuration. 3 arms lengths are available : 41 cm (16.2"), 82.5 cm (32.5") and 110 cm (43.5") and can be:

- Top wall mounted
- Bottom wall mounted

Dental unit, ceiling and mobile version are also available.

With its adaptable wall plate, it is easy to replace an older generator with the X-Mind[®] whitout having to do additional drilling on the wall.



Bottom mounted



Mobile Version

CHOOSE FROM A VARIETY OF CONES TO BETTER FIT TO YOUR CLINICAL



Recommended for the parllel technique

Long cone (31 cm - 12")



Short cone (20 cm - 8 ") Recommended for bisector technique



Rectangular Long cone (31 cm - 12 ") Reduces the X-rays applied to the patient's skin by 50%.